ASSP

DUAL COMPARATOR

MB47393

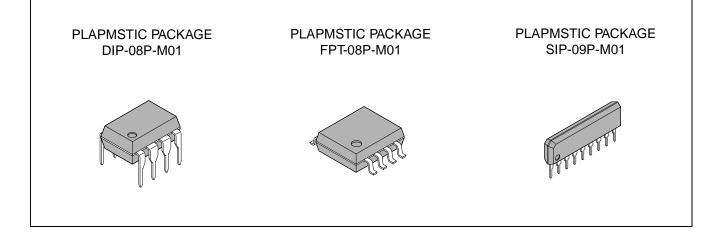
DESCRIPTION

The Fujitsu MB47393 is a dual comparator which is designed to operate from a single power supply over a wide range of voltage. The input characteristics is equivalent of current industry standard comparator. Even though operated from a single power supply, the input common mode voltage range includes ground. Owing to adoption of clamp circuitry in input pins, mis-operation is prevented by negative input. The MB47393 is compatible with LM393.

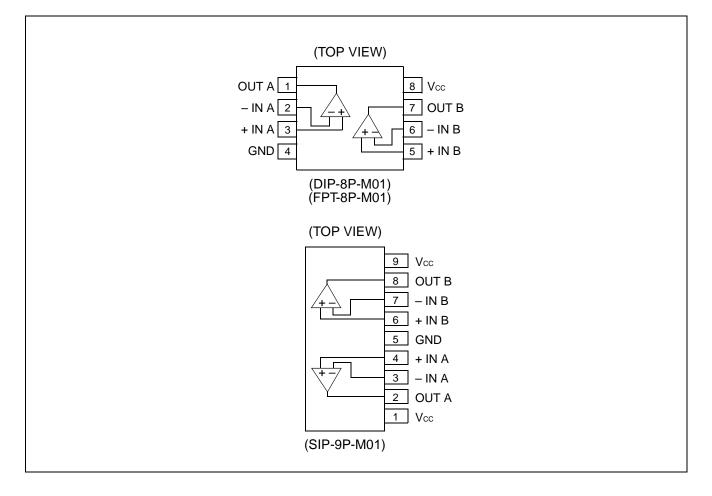
■ FEATURES

- Wide power supply voltage range Single power supply — 2V to 30V Dual power supplies — ±1V to ±15V
- Wide input common-mode voltage range 0V to $(V_{CC} 1.5)V$
- Low input bias current 25nA typ.
- High sink current capability because of open collector output 40mA min.
- Package
 Plastic 8 pin DIP package
 Plastic 8 pin FPT package
 Plastic 9 pin SIP package
 (Suffix: -PF)
 (Suffix: -PS)

■ PACKAGE



■ PIN ASSIGNMENT



■ ABSOLUTE MAXIMUM RATINGS (see NOTE)

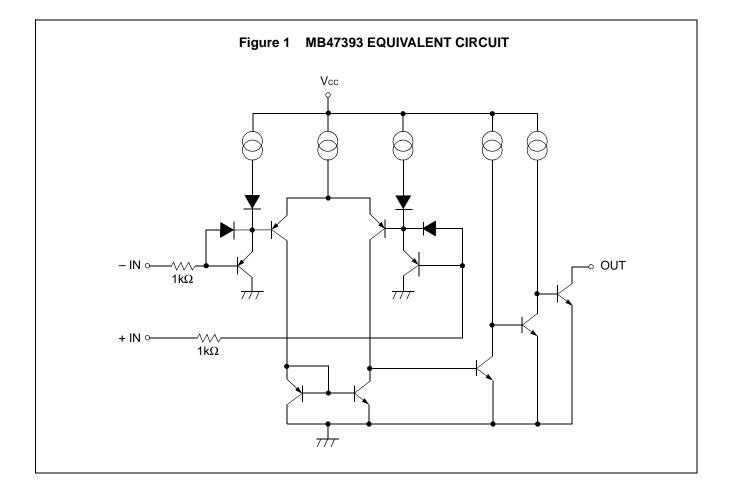
Ta = 25°C

Rating	Symbol	Value	Unit
Power Supply Voltage	Vcc	36	V
Differential Input Voltage	Vid	36	V
Common-Mode Input Voltage	Vı	-5 to +36	V
Output Short Current to GND	—	Infinite*	—
Power Dissipation	PD	350 (Ta 55°C)	mW
Operating Temperature	Та	-20 to +75	°C
Storage Temperature	Тѕтс	-55 to +125	°C

* : This value is specified with respect to the short circuit from output to GND. However, short circuit from the output to Vcc cause device destruction.

Note: Permanent device damage may occur if the above Absolute Maximum Ratings are exceeded. Functional operation should be restricted to the conditions as detailed in the operational sections of this data sheet. Exposure to absolute maximum rating conditions for extended periods may affect device reliability.

MB47393



■ RECOMMENDED OPERATING CONDITIONS

Parameter	Symbol	Value	Unit	
Power Supply Voltage	Vcc	2 to 30	- V	
		±1.0 to ±15		
Operating Temperature	Та	-20 to +75	°C	
Output Sink Current	Isink	40	mA	

ELECTRICAL CHARACTERISTICS

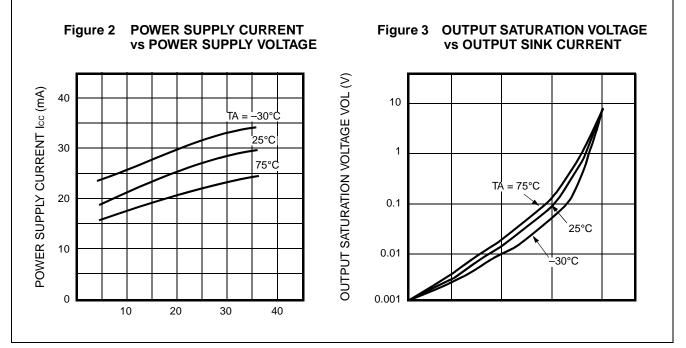
(Ta = 25°C, Vcc = 5V)

Parameter	Symbol	Condition	Value			110:4
		Condition	Min.	Тур.	Max.	Unit
Input Offset Voltage	Vio	$V_0 = V_{REF} = 1.4V$		2	5	mV
Input Offset Current	lio	_		5	50	nA
Input Bias Current	IIN*1	_		25	250	nA
Common-Mode Input Voltage	Vcm*2		0		Vcc-1.5	V
Power Supply Current	lcc	R∟ = ∞		2	3	mA
Voltage Gain	Av	R∟ = 15kΩ, Vcc = 15V		200		V/mV
Response Time		$R_L = 1k\Omega$		2		μs
Output Sink Current	Isink	$V_{IN(+)} = 0, V_{IN(-)} = 1V, V_{OL} \ \tilde{0} \ 1.5V$	40			mA
Output Saturation Voltage	Vol	$V_{IN(+)} = 0, V_{IN(-)} = 1V, I_{SINK} = 30mA$		0.2	0.4	V
Output Leakage Current	ILEAK	$V_{IN(+)} = 1V, V_{IN(-)} = 0V, V_0 = 30V$			1	μA

Notes:

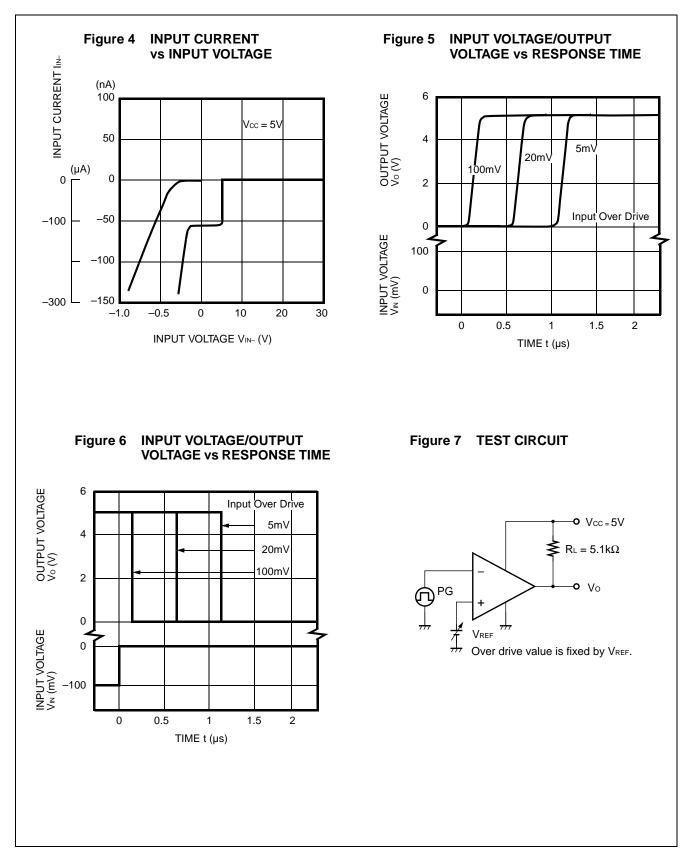
- *1: I_{IN} is measured when V_I Š 0 and direction of the input current flows from IC. When negative voltage is applied to input pin, the pin is equivalently connected the GND through a 1kΩ of resistor. When low voltage below than –5V is applied, please connect a resistor serially to input pin in order to prevent the high current flow.
- *2: Positive input voltage may exceed the power supply voltage. As long as the other voltage remains in the common-mode input voltage range, the comparator will provide a proper output state.
 When V_{CC} = 5V, your are requested to use V_{IN} below 25V.

■ TYPICAL CHARACTERISTIC CURVES

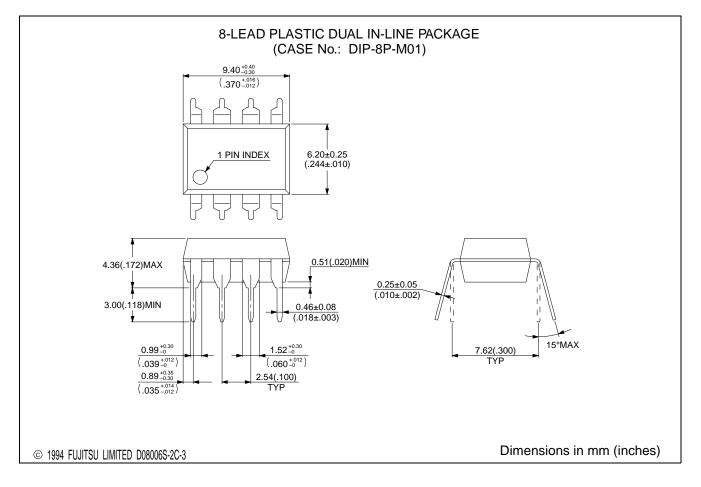


MB47393

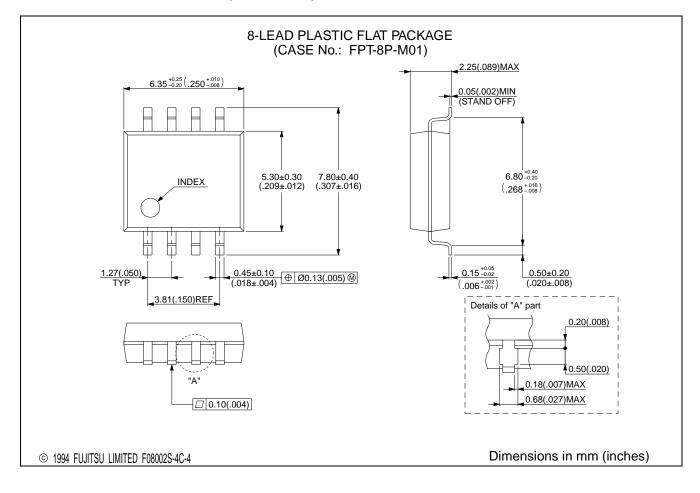
■ TYPICAL CHARACTERISTIC CURVES (Continued)



■ PACKAGE DIMENSIONS

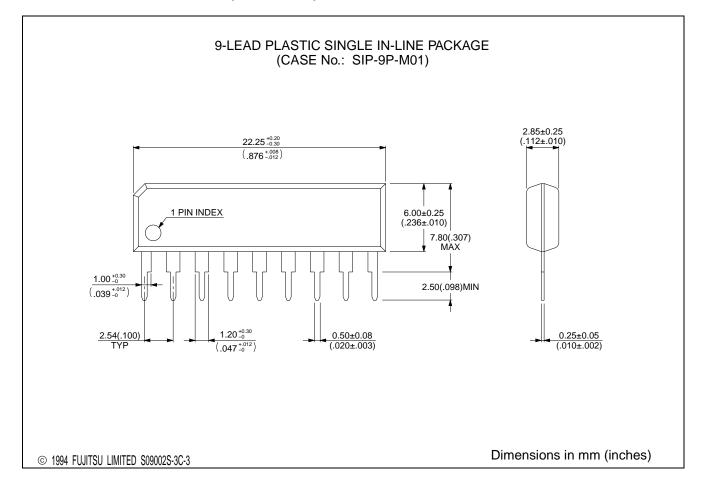


■ PACKAGE DIMENSIONS (Continued)



MB47393

■ PACKAGE DIMENSIONS (Continued)



FUJITSU LIMITED

For further information please contact:

Japan

FUJITSU LIMITED Corporate Global Business Support Division Electronic Devices KAWASAKI PLANT, 4-1-1, Kamikodanaka Nakahara-ku, Kawasaki-shi Kanagawa 211-88, Japan Tel: (044) 754-3763 Fax: (044) 754-3329

North and South America

FUJITSU MICROELECTRONICS, INC. Semiconductor Division 3545 North First Street San Jose, CA 95134-1804, U.S.A. Tel: (408) 922-9000 Fax: (408) 432-9044/9045

Europe

FUJITSU MIKROELEKTRONIK GmbH Am Siebenstein 6-10 63303 Dreieich-Buchschlag Germany Tel: (06103) 690-0 Fax: (06103) 690-122

Asia Pacific

FUJITSU MICROELECTRONICS ASIA PTE. LIMITED #05-08, 151 Lorong Chuan New Tech Park Singapore 556741 Tel: (65) 281-0770 Fax: (65) 281-0220

All Rights Reserved.

The contents of this document are subject to change without notice. Customers are advised to consult with FUJITSU sales representatives before ordering.

The information and circuit diagrams in this document presented as examples of semiconductor device applications, and are not intended to be incorporated in devices for actual use. Also, FUJITSU is unable to assume responsibility for infringement of any patent rights or other rights of third parties arising from the use of this information or circuit diagrams.

FUJITSU semiconductor devices are intended for use in standard applications (computers, office automation and other office equipment, industrial, communications, and measurement equipment, personal or household devices, etc.). CAUTION:

Customers considering the use of our products in special applications where failure or abnormal operation may directly affect human lives or cause physical injury or property damage, or where extremely high levels of reliability are demanded (such as aerospace systems, atomic energy controls, sea floor repeaters, vehicle operating controls, medical devices for life support, etc.) are requested to consult with FUJITSU sales representatives before such use. The company will not be responsible for damages arising from such use without prior approval.

Any semiconductor devices have inherently a certain rate of failure. You must protect against injury, damage or loss from such failures by incorporating safety design measures into your facility and equipment such as redundancy, fire protection, and prevention of over-current levels and other abnormal operating conditions.

If any products described in this document represent goods or technologies subject to certain restrictions on export under the Foreign Exchange and Foreign Trade Control Law of Japan, the prior authorization by Japanese government should be required for export of those products from Japan.