LINEAR IC

DUAL OPERATIONAL AMPLIFIER

MB47358

DUAL OPERATIONAL AMPLIFIER OPERATES A SINGLE OR DUAL POWER SUPPLY

The Fujitsu MB47358 is designed for a general purpose dual operational amplifier with internal frequency compensation and to operate from a single power supply or dual power supplies. The MB47358 is suitable for audio with the fast slew rate and with the reduction of cross-over distortion. The MB47358 fits an application of microcomputer because of its wide output voltage range. The MB47358 is compatible with LM358.

■ FEATURES

- Not required compensation
- Wide power supply voltage range Single power supply: 3 V to 30 V Dual power supplies: ±1.5 V to ±15 V
- · Wide output voltage range
- No cross-over distortion
- Fast slew rate -2 V/µs typ.

■ PACKAGES



PLASTIC PACKAGE SIP-9P-M01



PLASTIC PACKAGE DIP-8P-M01



PLASTIC PACKAGE FPT-8P-M01

This device contains circuitry to protect the inputs against damage due to high static voltages or electric fields. However, it is advised that normal precautions be taken to avoid application of any voltage higher than maximum rated voltages to this high impedance circuit.

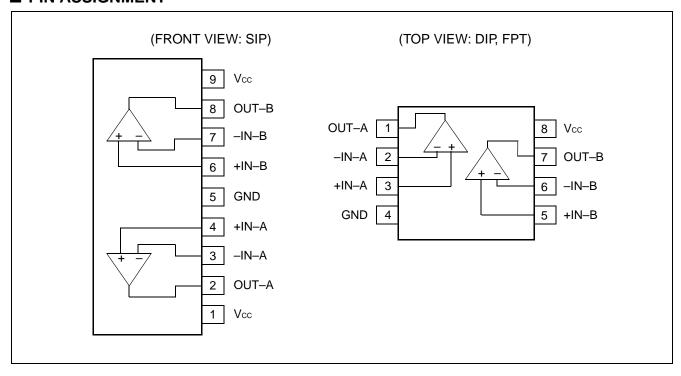
■ ABSOLUTE MAXIMUM RATINGS (see NOTE)

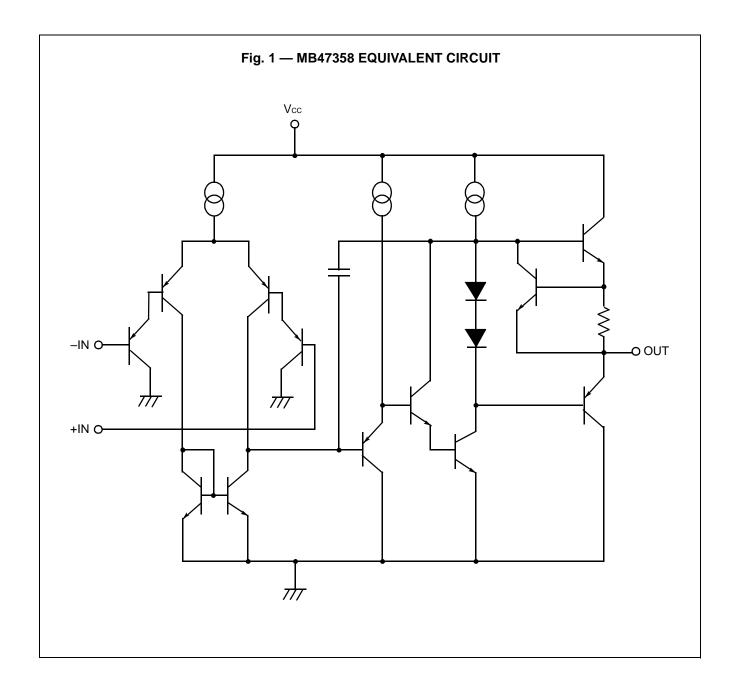
 $(T_A = 25^{\circ}C)$

		(::: =0 0)		
Rating	Symbol	Value	Unit	
Power Supply Voltage	Vcc	36	V	
Differential Input Voltage	VID	36	V	
Common-mode Input Voltage	Vісм	-0.3 to +36	V	
Power Dissipation	Po	350 (T _A ≤ 55°C)	mW	
Operating Temperature	TA	-20 to +75	°C	
Storage Temperature	Тѕтс	-55 to +125	°C	

NOTE: Permanent device damage may occur if the above Absolute Maximum Ratings are exceeded. Functional operation should be restricted to the conditions as detailed in the operational sections of this data sheet. Exposure to absolute maximum rating conditions for extended periods may affect device reliability.

■ PIN ASSIGNMENT





MB47358

■ RECOMMENDED OPERATING CONDITIONS

Parameter	Symbol	Value	Unit	
Power Supply Voltage	Vcc	3 to 30	V	
	VCC	±1.5 to ±15	V	
Operating Temperature	TA	-20 to +75	°C	

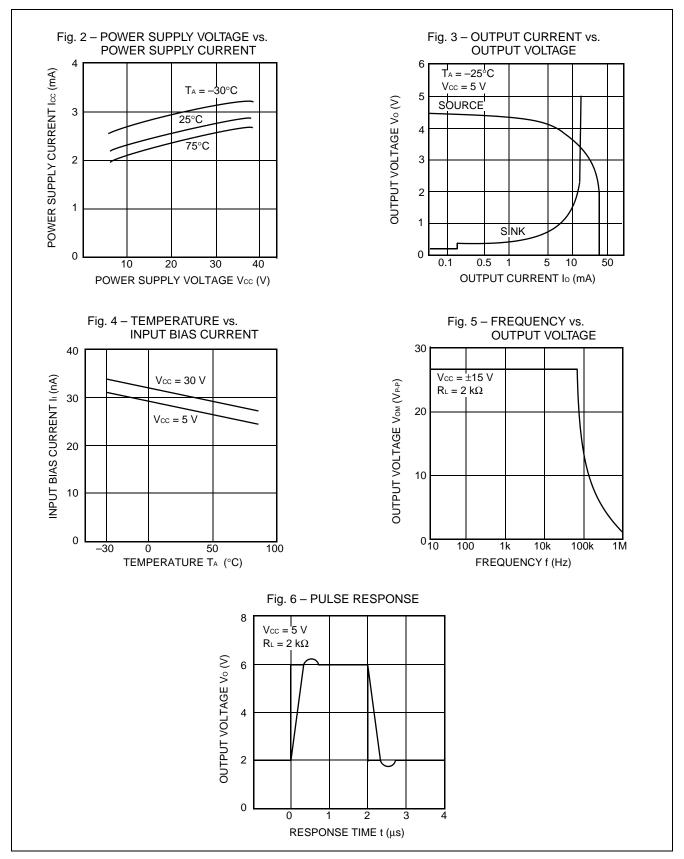
■ RECOMMENDED OPERATING CONDITIONS

 $(T_A = 25^{\circ}C, V_{CC} = +5 \text{ V})$

Parameter	Symbol	Condition	Value			I Init
Parameter		Condition	Min.	Тур.	Max.	Unit
Input Offset Voltage	Vio	_	_	2	7	mV
Input Offset Current	lio	_		5	50	nA
Input Bias Current	lı*	_		45	250	nA
Power Supply Current	Icc	$R_L = x$, $V_{CC} = 5 V$	_	2.0	3.0	mA
Common-mode Input Voltage	Vісм	_	0	_	Vcc - 1.5	V
Voltage Gain	A۷	$R_L \ge K \ 2 \ k\Omega$	25	100	_	V/mV
Common-mode Rejection Ratio	CMRR	_	65	85	_	dB
Power Supply Voltage Rejection Ratio	SVRR	_	65	100	_	dB
Output Voltage	Vон	$R_L = 2 k\Omega$	3.5	4.1	_	V
		R _L = 10 kΩ	4.0	4.2	0	V
	VoL	Isink ≤ 60 μA	_	0.2	0.4	V
		Isink ≤ 2 mA	_	0.8	1.5	V
Maximum Output Voltage	Vом	R _L \geq 10 kΩ, Vcc = ±15 V	±12	±14	_	V
		$R_L = 2 \text{ k}\Omega$, $V_{CC} = \pm 15 \text{ V}$	±10	_	_	V
Output Current	Isource	V _{IN+} = 1 V, V _{IN-} = 0 V, Vcc = 15 V	20	40	_	mA
	Isink	$V_{IN+} = 0 \text{ V, } V_{IN-} = 1 \text{ V,} $ $V_{CC} = 15 \text{ V}$	10	20	_	mA
		V _{IN+} = 0 V, V _{IN-} = 1 V, Vo = 0.4 V	60	150	_	μА
Channel Separation	CS	f = 1 kHz	_	120	_	dB
Slew Rate	SR	$R_L = 2 k\Omega$		2	_	V/μs

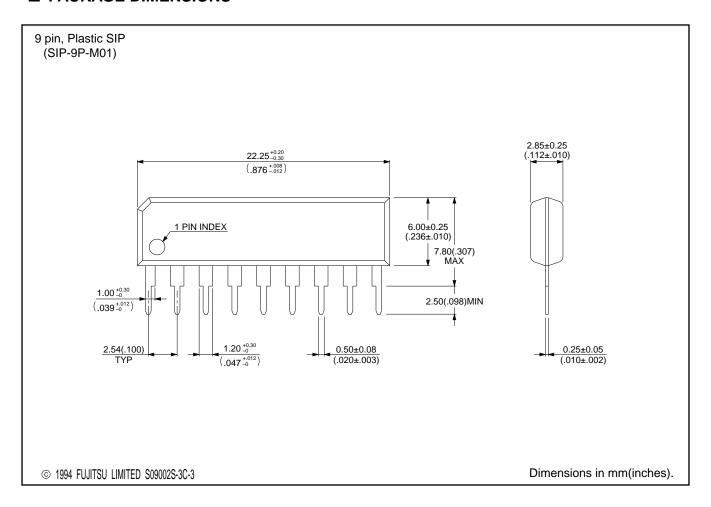
Note: A direction of the input bias current flows from IC because first input transistor consists of PNP.

■ TYPICAL CHARACTERISTICS CURVES

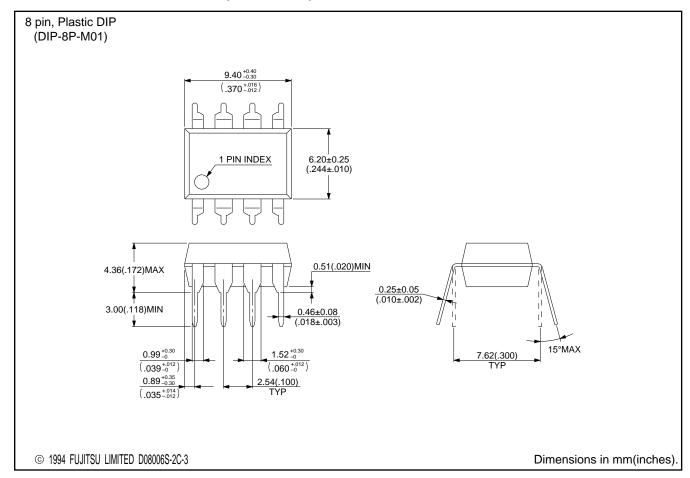


MB47358

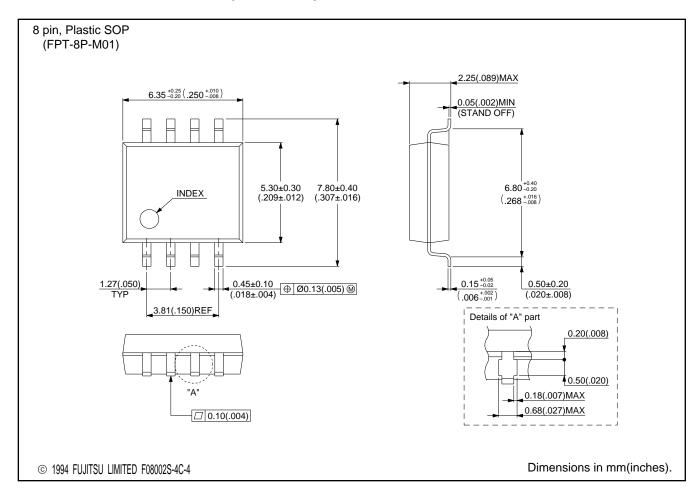
■ PACKAGE DIMENSIONS



■ PACKAGE DIMENSIONS (Continued)



■ PACKAGE DIMENSIONS (Continued)



FUJITSU LIMITED

For further information please contact:

Japan

FUJITSU LIMITED Corporate Global Business Support Division Electronic Devices KAWASAKI PLANT, 4-1-1, Kamikodanaka Nakahara-ku, Kawasaki-shi Kanagawa 211-88, Japan

Tel: (044) 754-3763 Fax: (044) 754-3329

North and South America

FUJITSU MICROELECTRONICS, INC. Semiconductor Division 3545 North First Street San Jose, CA 95134-1804, U.S.A. Tel: (408) 922-9000

Fax: (408) 432-9044/9045

Europe

FUJITSU MIKROELEKTRONIK GmbH Am Siebenstein 6-10 63303 Dreieich-Buchschlag Germany

Tel: (06103) 690-0 Fax: (06103) 690-122

Asia Pacific

FUJITSU MICROELECTRONICS ASIA PTE. LIMITED #05-08, 151 Lorong Chuan New Tech Park Singapore 556741

Tel: (65) 281-0770 Fax: (65) 281-0220

All Rights Reserved.

The contents of this document are subject to change without notice. Customers are advised to consult with FUJITSU sales representatives before ordering.

The information and circuit diagrams in this document presented as examples of semiconductor device applications, and are not intended to be incorporated in devices for actual use. Also, FUJITSU is unable to assume responsibility for infringement of any patent rights or other rights of third parties arising from the use of this information or circuit diagrams.

FUJITSU semiconductor devices are intended for use in standard applications (computers, office automation and other office equipment, industrial, communications, and measurement equipment, personal or household devices, etc.).

CAUTION:

Customers considering the use of our products in special applications where failure or abnormal operation may directly affect human lives or cause physical injury or property damage, or where extremely high levels of reliability are demanded (such as aerospace systems, atomic energy controls, sea floor repeaters, vehicle operating controls, medical devices for life support, etc.) are requested to consult with FUJITSU sales representatives before such use. The company will not be responsible for damages arising from such use without prior approval.

Any semiconductor devices have inherently a certain rate of failure. You must protect against injury, damage or loss from such failures by incorporating safety design measures into your facility and equipment such as redundancy, fire protection, and prevention of over-current levels and other abnormal operating conditions.

If any products described in this document represent goods or technologies subject to certain restrictions on export under the Foreign Exchange and Foreign Trade Control Law of Japan, the prior authorization by Japanese government should be required for export of those products from Japan.

F9703

© FUJITSU LIMITED Printed in Japan