

January 2008

FJPF5200 NPN Epitaxial Silicon Transistor

Applications

- · High-Fidelity Audio Output Amplifier
- · General Purpose Power Amplifier

Features

- High Current Capability: I_C = 15A.
- High Power Dissipation : 50watts.
- High Fequency: 30MHz.
- High Voltage : V_{CEO}=230V
- · Wide S.O.A for reliable operation.
- · Excellent Gain Linearity for low THD.
- Complement to FJPF1943
- Thermal and electrical Spice models are available.
- · Same transistor is also available in:
 - -- TO264 package, 2SC5200/FJL4315: 150 watts
 - -- TO3P package, 2SC5242/FJA4313: 130 watts
 - -- TO220 package, FJP5200: 80 watts



Absolute Maximum Ratings* T_a = 25°C unless otherwise noted

Symbol	Parameter	Ratings	Units	
BV _{CBO}	Collector-Base Voltage	230	V	
BV _{CEO}	Collector-Emitter Voltage	230	V	
BV _{EBO}	Emitter-Base Voltage	5	V	
I _C	Collector Current(DC)	15	А	
I _B	Base Current	1.5	А	
P _D	Total Device Dissipation(T _C =25°C) Derate above 25°C	50 0.4	W W/°C	
T _J , T _{STG}	Junction and Storage Temperature	- 50 ~ +150	°C	

^{*} These ratings are limiting values above which the serviceability of any semiconductor device may be impaired.

$\textbf{Thermal Characteristics*} \quad \textbf{T}_{a} = 25 ^{\circ} \textbf{C} \text{ unless otherwise noted}$

Symbol	Parameter	Max.	Units	
$R_{ heta JC}$	Thermal Resistance, Junction to Case	2.5	°C/W	

^{*} Device mounted on minimum pad size

h_{FE} Classification

Classification	R	0
h _{FE1}	55 ~ 110	80 ~ 160

$\textbf{Electrical Characteristics*} \ \, \textbf{T}_{a} = 25^{\circ} \textbf{C} \ \, \textbf{unless otherwise noted}$

Symbol	Parameter	Test Condition	Min.	Тур.	Max.	Units
BV _{CBO}	Collector-Base Breakdown Voltage	I _C =5mA, I _E =0	230			V
BV _{CEO}	Collector-Emitter Breakdown Voltage	I _C =10mA, R _{BE} =∞	230			V
BV _{EBO}	Emitter-Base Breakdown Voltage	I _E =5mA, I _C =0	5			٧
I _{CBO}	Collector Cut-off Current	V _{CB} =230V, I _E =0			5.0	μΑ
I _{EBO}	Emitter Cut-off Current	V _{EB} =5V, I _C =0			5.0	μΑ
h _{FE1}	DC Current Gain	V _{CE} =5V, I _C =1A	55		160	
h _{FE2}	DC Current Gain	V _{CE} =5V, I _C =7A	35	60		
V _{CE} (sat)	Collector-Emitter Saturation Voltage	I _C =8A, I _B =0.8A		0.4	3.0	٧
V _{BE} (on)	Base-Emitter On Voltage	V _{CE} =5V, I _C =7A		1.0	1.5	V
f _T	Current Gain Bandwidth Product	V _{CE} =5V, I _C =1A		30		MHz
C _{ob}	Output Capacitance	V _{CB} =10V, f=1MHz		200		pF

^{*} Pulse Test: Pulse Widt=20μs, Duty Cycle≤2%

Ordering Information

Part Number	Marking	Package	Packing Method	Remarks
FJPF5200RTU	J5200R	TO-220F	TUBE	hFE1 R grade
FJPF5200OTU	J5200O	TO-220F	TUBE	hFE1 O grade

Typical Characteristics

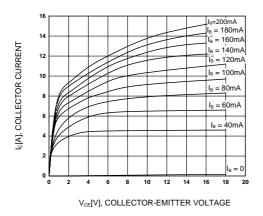


Figure 1. Static Characteristic

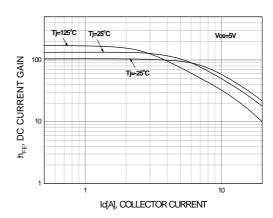


Figure 2. DC current Gain

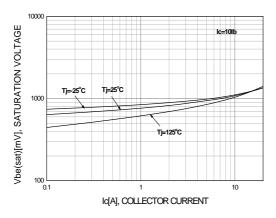


Figure 3. Base-Emitter Saturation Voltage

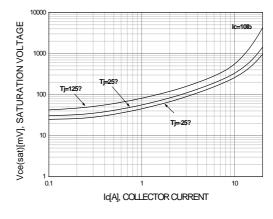


Figure 4. Collector-Emitter Saturation Voltage

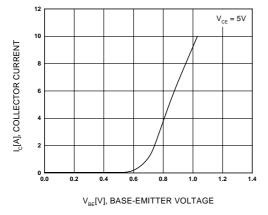


Figure 5. Base-Emitter On Voltage

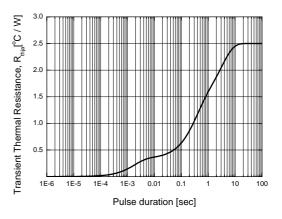


Figure 6. Thermal Resistance

Typical Characteristics

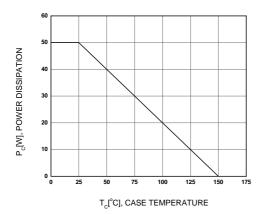


Figure 7. Power Derating





TRADEMARKS

The following are registered and unregistered trademarks and service marks Fairchild Semiconductor owns or is authorized to use and is not intended to be an exhaustive list of all such trademarks.

ACEx®
Build it Now™
CorePLUS™
CROSSVOLT™
CTL™
Current Transfer Logic™
EcoSPARK®
Fairchild®
Fairchild Semiconductor®
FACT Quiet Series™
FACT®
FAST®
FastvCore™
FPS™
FRFET®

Global Power ResourceSM

i-LoTM
IntelliMAXTM
ISOPLANARTM
MegaBuckTM
MICROCOUPLERTM
MicroFETTM
MicroPakTM
MillerDriveTM
Motion-SPMTM
OPTOLOGIC[®]
OPTOPLANAR[®]

PDP-SPMTM
Power220[®]

Green FPS™

GTO™

Green FPS™ e-Series™

Power247®
POWEREDGE®
Power-SPMTM
PowerTrench®
Programmable Active DroopTM
QFET®
QSTM
QT OptoelectronicsTM
Quiet SeriesTM

RapidConfigure™ SMART START™ SPM® STEALTH™ SuperFET™ SuperSOT™-3 SuperSOT™-6 The Power Franchise®

permetric wer

TinyBoost™
TinyBuck™
TinyLogic®
TINYOPTO™
TinyPower™
TinyPower™
TinyPWM™
TinyWire™
µSerDes™
UHC®

UniFET™

VCX™

SuperSOT™-8

SyncFET™

DISCLAIMER

FAIRCHILD SEMICONDUCTOR RESERVES THE RIGHT TO MAKE CHANGES WITHOUT FURTHER NOTICE TO ANY PRODUCTS HEREIN TO IMPROVE RELIABILITY, FUNCTION, OR DESIGN. FAIRCHILD DOES NOT ASSUME ANY LIABILITY ARISING OUT OF THE APPLICATION OR USE OF ANY PRODUCT OR CIRCUIT DESCRIBED HEREIN; NEITHER DOES IT CONVEY ANY LICENSE UNDER ITS PATENT RIGHTS, NOR THE RIGHTS OF OTHERS. THESE SPECIFICATIONS DO NOT EXPAND THE TERMS OF FAIRCHILD'S WORLDWIDE TERMS AND CONDITIONS, SPECIFICALLY THE WARRANTY THEREIN, WHICH COVERS THESE PRODUCTS.

LIFE SUPPORT POLICY

FAIRCHILD'S PRODUCTS ARE NOT AUTHORIZED FOR USE AS CRITICAL COMPONENTS IN LIFE SUPPORT DEVICES OR SYSTEMS WITHOUT THE EXPRESS WRITTEN APPROVAL OF FAIRCHILD SEMICONDUCTOR CORPORATION.

As used herein:

- Life support devices or systems are devices or systems which, (a) are intended for surgical implant into the body, or (b) support or sustain life, and (c) whose failure to perform when properly used in accordance with instructions for use provided in the labeling, can be reasonably expected to result in significant injury to the user.
- A critical component is any component of a life support device or system whose failure to perform can be reasonably expected to cause the failure of the life support device or system, or to affect its safety or effectiveness.

PRODUCT STATUS DEFINITIONS

Definition of Terms

Datasheet Identification		Definition		
Advance Information	Formative or In Design	This datasheet contains the design specifications for product development. Specifications may change in any manner without notice.		
Preliminary	First Production	This datasheet contains preliminary data; supplementary data will be published at a later date. Fairchild Semiconductor reserves the right to make changes at any time without notice to improve design.		
No Identification Needed	Full Production	This datasheet contains final specifications. Fairchild Semiconductor reserves the right to make changes at any time without notice to improve design.		
Obsolete	Not In Production	This datasheet contains specifications on a product that has been discontinued by Fairchild semiconductor. The datasheet is printed for reference information only.		

Rev. I31