

SANYO Semiconductors DATA SHEET

N-Channel Silicon MOSFET

2SK3072 — General-Purpose Switching Device Applications

Features

- · Ultrahigh-speed switching.
- · Low-voltage drive.

Specifications

Absolute Maximum Ratings at Ta=25°C

Parameter	Symbol	Conditions	Ratings	Unit
Drain-to-Source Voltage	VDSS		450	V
Gate-to-Source Voltage	VGSS		±10	V
Drain Current (DC)	ID		30	mA
Drain Current (Pulse)	IDP	PW≤10μs, duty cycle≤1%	120	mA
Allowable Power Dissipation	PD		250	mW
Channel Temperature	Tch		150	°C
Storage Temperature	Tstg		-55 to +150	°C

Electrical Characteristics at Ta=25°C

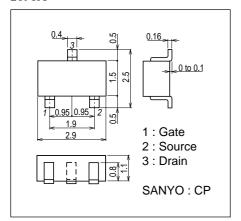
Parameter	Symbol	Conditions		Ratings		
			min	typ	max	Unit
Drain-to-Source Breakdown Voltage	V(BR)DSS	I _D =300μA, V _G S=0	450			V
Zero-Gate Voltage Drain Current	IDSS	V _{DS} =360V, V _{GS} =0			10	μΑ
Gate-to-Source Leakage Current	IGSS	VGS=±10V, VDS=0			±10	μΑ
Cutoff Voltage	VGS(off)	V _{DS} =10V, I _D =1mA	1.0		2.0	V
Forward Transfer Admittance	yfs	V _{DS} =10V, I _D =15mA	14	28		mS
Static Drain-to-Source On-State Resistance	RDS(on)1	ID=15mA, VGS=10V		210	275	Ω
	R _{DS} (on)2	I _D =15mA, V _G S=4V		230	300	Ω
Input Capacitance	Ciss	V _{DS} =20V, f=1MHz		20		pF
Output Capacitance	Coss	V _{DS} =20V, f=1MHz		5		pF
Reverse Transfer Capacitance	Crss	V _{DS} =20V, f=1MHz		3		pF
Turn-ON Delay Time	t _d (on)	See specified Test Circuit.		25		ns
Rise Time	tr	See specified Test Circuit.		100		ns
Turn-OFF Delay Time	t _d (off)	See specified Test Circuit.		110		ns
Fall Time	tf	See specified Test Circuit.		1.2		μs
Diode Forward Voltage	V _{SD}	IS=30mA, VGS=0			1.2	V

Marking: HK

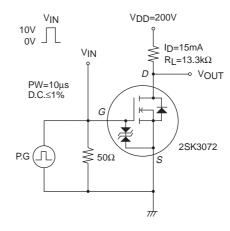
- Any and all SANYO products described or contained herein do not have specifications that can handle applications that require extremely high levels of reliability, such as life-support systems, aircraft's control systems, or other applications whose failure can be reasonably expected to result in serious physical and/or material damage. Consult with your SANYO representative nearest you before using any SANYO products described or contained herein in such applications.
- SANYO assumes no responsibility for equipment failures that result from using products at values that exceed, even momentarily, rated values (such as maximum ratings, operating condition ranges, or other parameters) listed in products specifications of any and all SANYO products described or contained herein.

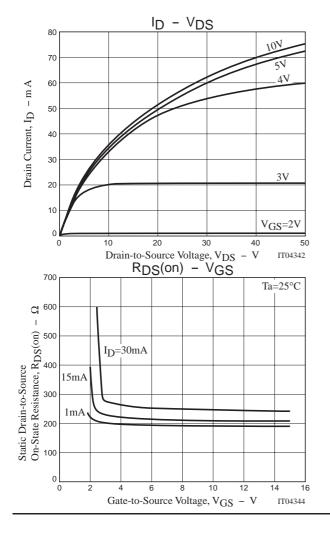
Package Dimensions

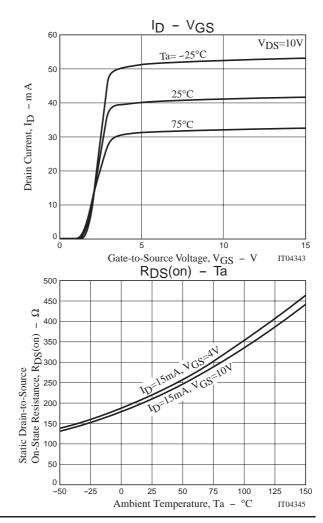
unit : mm 2091A

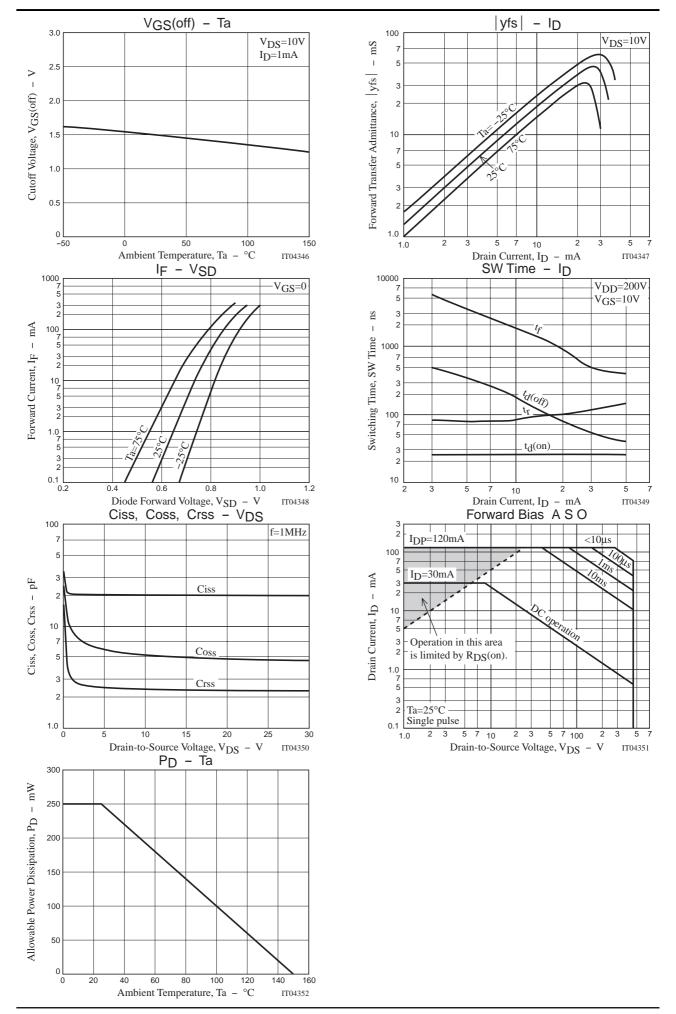


Switching Time Test Circuit









- Specifications of any and all SANYO products described or contained herein stipulate the performance, characteristics, and functions of the described products in the independent state, and are not guarantees of the performance, characteristics, and functions of the described products as mounted in the customer's products or equipment. To verify symptoms and states that cannot be evaluated in an independent device, the customer should always evaluate and test devices mounted in the customer's products or equipment.
- SANYO Electric Co., Ltd. strives to supply high-quality high-reliability products. However, any and all semiconductor products fail with some probability. It is possible that these probabilistic failures could give rise to accidents or events that could endanger human lives, that could give rise to smoke or fire, or that could cause damage to other property. When designing equipment, adopt safety measures so that these kinds of accidents or events cannot occur. Such measures include but are not limited to protective circuits and error prevention circuits for safe design, redundant design, and structural design.
- In the event that any or all SANYO products(including technical data, services) described or contained herein are controlled under any of applicable local export control laws and regulations, such products must not be exported without obtaining the export license from the authorities concerned in accordance with the above law.
- No part of this publication may be reproduced or transmitted in any form or by any means, electronic or mechanical, including photocopying and recording, or any information storage or retrieval system, or otherwise, without the prior written permission of SANYO Electric Co., Ltd.
- Any and all information described or contained herein are subject to change without notice due to product/technology improvement, etc. When designing equipment, refer to the "Delivery Specification" for the SANYO product that you intend to use.
- Information (including circuit diagrams and circuit parameters) herein is for example only; it is not guaranteed for volume production. SANYO believes information herein is accurate and reliable, but no guarantees are made or implied regarding its use or any infringements of intellectual property rights or other rights of third parties.

This catalog provides information as of April, 2004. Specifications and information herein are subject to change without notice.